

lectrical UL/CSA Electrica	al IEC Electronics	Consumer/Aftermarket	OEM Transportation	Terminal Blocks	Systems/Services/Softw
Cooper Bussmann Homepage About Cooper Bussmann Contact Us Privacy Legal Cooper Bussmann® Brand Site Map	GBE Very Fa		nch, Ceramic Tube Fuse		
	Product Information	tion			
	Product Type:	Fuse			
	Product Family:	Electronic			
	Brand:	Cooper Bussmann	Certific	cations	
			UL Reco	ognized	
	Recommended P		CSA Co	mponent Accepted	
	Rec. Fuse Block:	<u>S-8000 Series</u>			
	Rec. Inline Fuse Holder:	HRK	Electrical Prope	erties	
	Rec. Panel-mount Fuse Holder:	HTB Series	Maximum AC Voltage:	250	
	Rec. Fuse Clips:	1A1907 Series	Maximum DC Voltage:	125	
	Discussion in Discussion		AC Interrupting	 200 at 250V 10000 at 125 	
	Physical Properti		Ratings:	• 10000 dt 1200	
		1.25in.(L) × 0.25in.(W			
	Dimensions:	0in.(H)	DC Interrupting	• 10000	
	Dimensions:			• 10000 Yes	



¼" x 1 ¼" Fuses GBB Series, Very Fast-Acting, Ceramic Tube

Description

- Very fast-acting
- Optional axial leads available
- ¼" x 1 ¼" (6.3 x 32mm) physical size
- Ceramic tube, nickel-plated brass endcap construction
- 100pc-carton quantity weighs 1.0 lb (0.45 kg)
- UL Recognized product meets standard 248-14


Electrical Characteristics				
Rated Current	% of Amp Rating	Opening Time		
1 - 20A	100%	None		
	150%	2 minutes maximum		
	250%	1 seconds maximum		
	400%	-		
25, 30A	100%	None		
	150%	2 minutes maximum		
	250%	6 seconds maximum		
	400%	-		

Agency Information

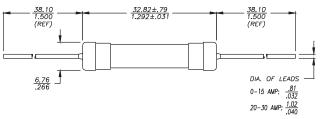
- UL Recognized Card: GBB 1-30A (JFHR2, E56412)
- CSA Component Certified Card (Class 1422-01 File 53787)

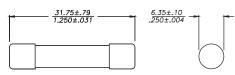
Ordering

· Specify packaging, product, and option code



Dimensions - mm/in





	Specifications						
Product Code	Volt Rat	•		rrupting (amps)*	DC Interrupting Rating (amps)*	Typical DC Cold Resistance	Typical Voltage
	Vac	Vdc	250Vac	125Vac	125Vdc	(Ω)**	Drop (V)‡
GBB-1-R	250	125	200	10,000	10,000	0.17750	0.2096
GBB-1-1/4-R	250	125	200	10,000	10,000	0.17900	0.2497
GBB-2-R	250	125	200	10,000	10,000	0.06620	0.1687
GBB-3-R	250	125	200	10,000	10,000	0.04475	0.1816
GBB-4-R	250	125	200	10,000	10,000	0.03175	0.1778
GBB-5-R	250	125	200	10,000	10,000	0.02125	0.1217
GBB-6-R	250	125	200	10,000	10,000	0.01800	0.1324
GBB-7-R	250	125	200	10,000	10,000	0.01550	0.1355
GBB-8-R	250	125	200	10,000	10,000	0.01360	0.1144
GBB-9-R	250	125	200	10,000	10,000	0.01070	0.1218
GBB-10-R	250	125	200	10,000	10,000	0.00934	0.0877
GBB-12-R	250	125	200	10,000	10,000	0.00620	0.0806
GBB-15-R	250	125	200	10,000	10,000	0.00472	0.0735
GBB-20-R	250	125	200	200	200	0.00330	0.0728
GBB-25-R	250	125	200	200	200	0.00252	0.0610
GBB-30-R	250	125	200	200	200	0.00206	0.0657

* Interrupting ratings: Interrupting ratings for 1-15A at 125Vdc was measured at 10,000A, 3.5 ms maximum, with time constant. Ratings 20-30A at 125Vdc were measured at 200A, 0.5 ms maximum, with time constant. Ratings 1-15A at 125Vac were measured at 10,000A, and 70% - 80% power factor. The interrupting ratings for 1-30A at 250Vac were measured at 90% - 100% power factor.

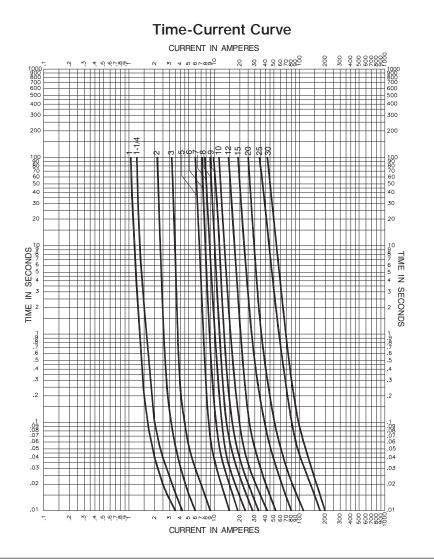
** DC Cold Resistance (Measured at <10% of rated current)

† Typical Melting I²t (I²t was measured at listed interrupting rating and rated voltage) Interrupting ratings were measured at 70% to 80% power factor on AC.

‡ Typical Voltage drop (Voltage drop was measured at 25°C±3°C ambient temperature at rated current)



COOPER Bussmann



Packaging				
Packaging Code	Description			
BK	100 fuses packed into a cardboard carton			
BK1	1,000 fuses packed into a cardboard carton			

	Option Code
Option Code	Description
В	Board Washable - Hermetically sealed to withstand aqueous cleaning
V	Axial leads - copper tinned wire with nickel plated brass overcaps



Data Sheet 2013